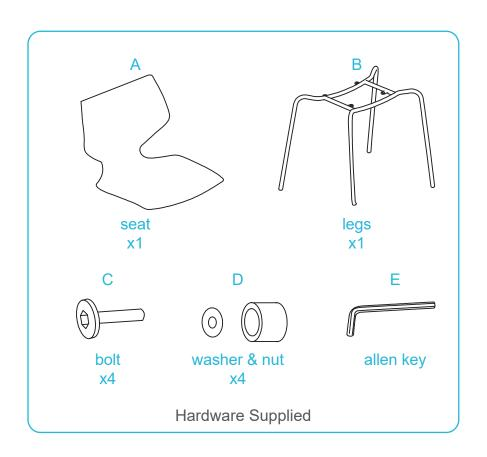
## **Pia Dining Chair**

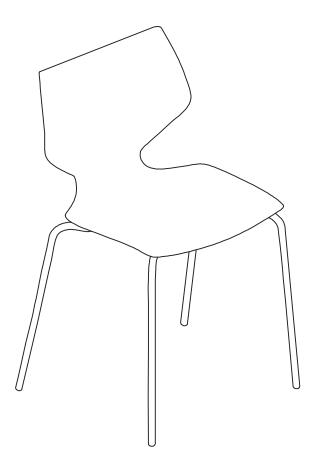
## **Assembly Instructions**

Thank you for your purchase.

Please follow the instructions below for correct assembly.



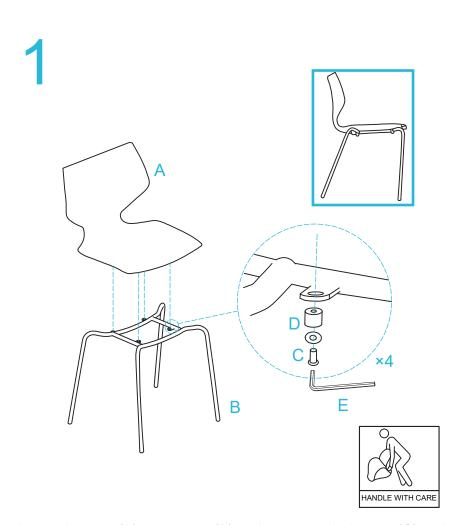




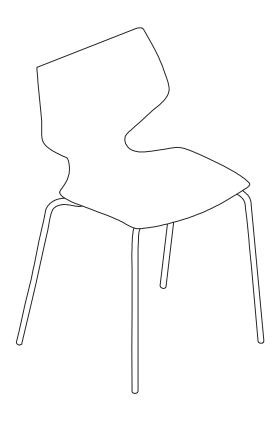
## **Pia Dining Chair**

## **Assembly Instructions**





2



Attach 1 x seat (A) to 1 x legs (B) and secure with 4 x bolt (C) and 4 x washer & nut. Tighten with an allen key (D).

Lift the chair into the desired location, do not drag, You're done, enjoy!